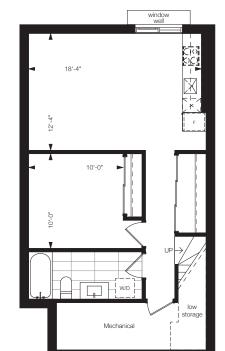
BIRCH Three Bedroom Plan Detached Linked by Garage

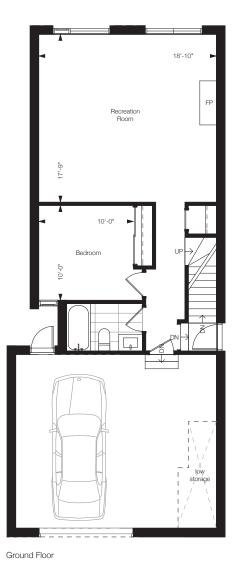
3720 SQ. FT. INCLUDING 715 SQ. FT. OF FINISHED BASEMENT AREA

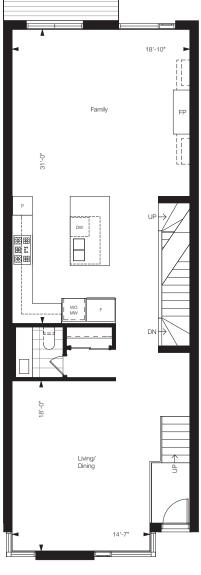






Basement





Main Floor



13'-5"

W.I.C.

Master

PLATINUM PACKAGE FLOOR PLAN SHOWN

URBANCORP.COM